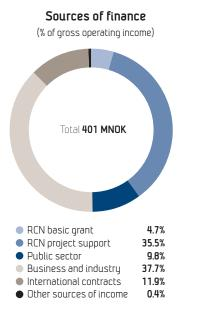
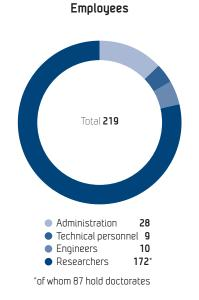
SINTEF Energy Research

SINTEF Energy Research operates in the fields of energy supply, gas technology, bioenergy, carbon capture and storage, efficient

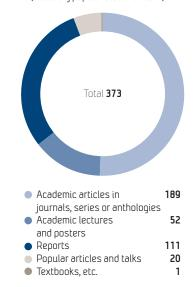
industrial energy use and environmental impacts of hydro- and wind power.



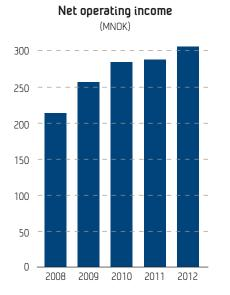


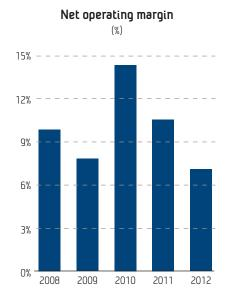


Publications (including popular dissemination)

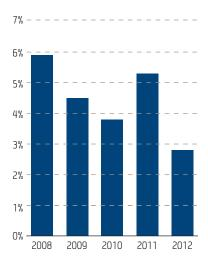


SINTEF Energy Research





Investments (% of net operating income)



Key financial figures

| млок | 2008 | 2009 | 2010 | 2011 | 2012 |
|---|------|------|------|------|------|
| Result | | | | | |
| Gross operating income | 299 | 376 | 401 | 404 | 401 |
| Net operating income | 214 | 256 | 284 | 288 | 306 |
| Operating result | 21 | 20 | 41 | 30 | 22 |
| Annual result | 30 | 33 | 46 | 30 | 25 |
| Balance | | | | | |
| Fixed assets | 70 | 83 | 95 | 101 | 98 |
| Current assets | 324 | 390 | 430 | 433 | 457 |
| Sum assets | 394 | 473 | 525 | 533 | 555 |
| Equity capital | 226 | 258 | 304 | 334 | 359 |
| Liabilities | 169 | 215 | 220 | 199 | 196 |
| Sum equity and liabilities | 394 | 473 | 524 | 533 | 555 |
| Profitability Operating margin % | 9.8 | 7.8 | 14.3 | 10.5 | 7.1 |
| Total profitability % | 8.4 | 7.9 | 10.5 | 7.4 | 6.1 |
| Profitability of equity capital % | 14.3 | 13.2 | 17.0 | 12.2 | 9.6 |
| Liquidity Net cash flow from operational activitities | 22 | 63 | 90 | 14 | 38 |
| Degree of liquidity | 2.2 | 2.0 | 2.0 | 2.2 | 2.3 |
| Solidity Equity capital % | 57.2 | 54.6 | 58.0 | 62.6 | 64.7 |
| Operating working capital | 167 | 190 | 168 | 216 | 236 |