Provision of Ancillary Services from Large Offshore



Wind Farms

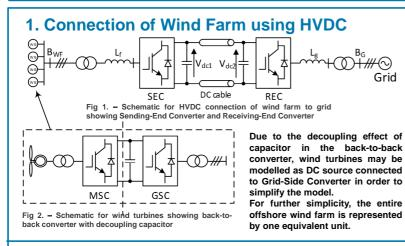
William Ross¹, Dr Olimpo Anaya-Lara², Prof. Stephen Finney³, Prof. Aurelio Medina-Rios⁴





1 - Department of Electronic & Electrical Engineering, University of Strathclyde, Glasgow, G1 4EP, UK (william.g.ross@strath.ac.uk 2, 3 - Department of Electronic & Electrical Engineering, University of Strathclyde, 4 - Universidad Michoacana de San Nicolas de Hidalgo, Mexico

Wind power has adopted a significant role in the rise of renewable power systems, however high wind penetration brings with it technical, economic and regulatory issues. One of the primary concerns for large scale connection of wind power is network operators' ability to maintain desired frequency and voltage for the network consumers. During faults and outages, operators must rely on spinning reserve and ancillary services from various generators to maintain frequency and prevent cascading loss of load. To enable high levels of wind penetration, it is imperative that wind farms be operated, where possible, as conventional power plants in order to provide their dynamic characteristics and network support features. This can be expensive however, and there is great need for cost effective solutions to better enable higher penetration of wind and all renewables.



2. Control of HVDC link

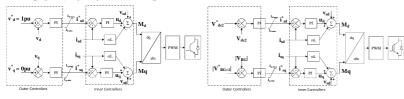


Fig 3. - Control Diagram for SEC

The Sending-End Converter of the VSC-HVDC keeps a stiff ac bus at the wind This is farm main platform (B_{wF}). important to ensure stable control of wind turbine GSCs which used the voltage set by SEC as a reference.

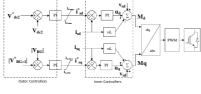


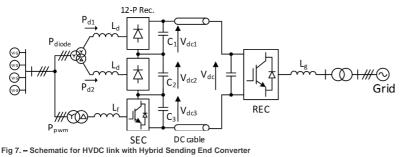
Fig 4. – Control Diagram for REC

The Receiving End Converter of the VSC-HVDC is configured to regulate the DC link voltage level at 640 kV and the AC voltage at the PCC (B_G).

This control scheme allows independent control of P and Q which enables it to perform Fault Ride Through behaviour.


4. Preliminary Study on Hybrid Converter for SEC

The SEC VSC can be reduced to 1/3 of original rating and connected with two equally rated 12-Pulse Diode Rectifiers in a hybrid topology as shown in Figure 7. This reduces the number of IGBTs used, replacing them with Diodes resulting in a lower cost converter with lower losses.



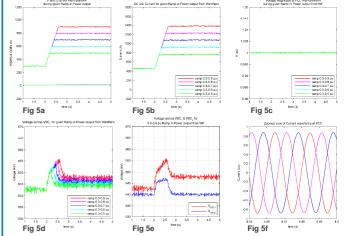
Simulation was run with ramp up in power output from wind farm of 0.5 pu to 0.9 pu, starting at t = 2s. For this brief preliminary investigation into the described hybrid converter design, control of the SEC VSC was as before.

It can be seen from Figure 8 that Voltages across capacitors in the SEC of the DC link do not remain balanced with different magnitudes of power flow from the wind farm and additional control is required to achieve this.




3. Simulation Results

Simulations were run with wind farm output initially set to 300MW (0.3 pu), with a ramp up in power output beginning at t = 2s. Different magnitudes of ramp were tested as shown in Figures 5a-5f below.



To illustrate the improved ac fault ride-through behaviour of the wind farm when integrated into the mainland grid using a VSC-HVDC link, a symmetrical ac three-phase fault to ground was applied to one of the tie lines that connects bus B_G to the grid as shown in Figures 6a - 6c below.



5. Conclusion from Results

6a - 6c illustrate current HVDC Figures technologies ability provide Low Voltage Ride Through (LVRT) support to the network while other ancillary services, such as frequency support, may also be demonstrated.


Since the REC converter, which governs HVDC link voltage, and its controller design remained the same for hybrid design, the DC link dynamics are similar to those seen in Figure 5b.

Therefore it should demonstrate LVRT capabilities but this is yet to be tested through simulations.

It is of high importance that the hybrid design for SEC be able to keep a stiff bus for the offshore AC network while also balancing the capacitor voltages in the SEC.

This will require additional control of power injected though the VSC into the DC link, thus controlling the balance of power injected by 12-P rectifiers and VSC allowing balancing of the capacitor voltages on the DC link.

With robust control over this, followed by demonstration of the models LVRT capabilities. investigations into frequency restoration services from the low cost hybrid converter may begin.



Future Work

- Improve SEC control loop for voltage regulation both for offshore AC network and balancing C1,C2,C3.
- Demonstrate LVRT for HVDC link with hybrid converter and investigate capability for participating restoration in frequency services.
- Investigate optimised solution for low cost, high support capability HVDC link for large offshore wind farms.