The effects of using multi-parameter wave criteria for accessing wind turbines in strategic maintenance and logistics models for offshore wind farms

Iver Bakken Sperstad, Elin E Halvorsen-Weare, Matthias Hofmann, Lars Magne Nonås, Magnus Stålhane, MingKang Wu

SINTEF Energy Research

Trondheim, 24 January 2014



Acknowledgements

Elin E Halvorsen-Weare:MARINTEK (Maritime transport systems)SINTEF Information and Communication TechnologyMatthias Hofmann:SINTEF Energy ResearchLars Magne Nonås:MARINTEK (Maritime transport systems)Magnus Stålhane:MARINTEK (Maritime transport systems)NTNU, Department of Industrial Economics and Technology ManagementMingKang Wu:MARINTEK (Ship Technology)





LUI Norwegian Research Centre for Offshore Wind Technology





Outline

"The effects of using multi-parameter wave criteria for accessing wind turbines in strategic maintenance and logistics models for offshore wind farms"

- Motivation accessibility
- Multi-parameter wave criteria
- The effects in a strategic maintenance and logistics models
- Conclusions



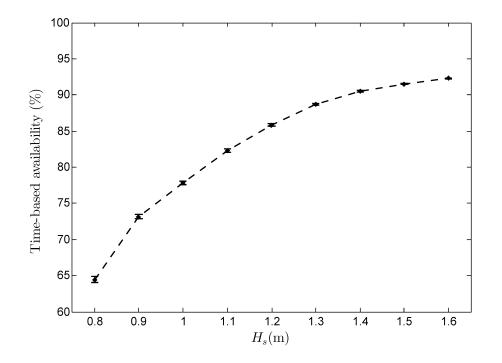








Traditional access criterion: Limiting significant wave height (Hs) Low limiting Hs \rightarrow low accessibility \rightarrow low availability of the wind turbines





Traditional access criterion: Limiting significant wave height (Hs) Low limiting Hs \rightarrow low accessibility \rightarrow low availability of the wind turbines

Strategic maintenance and logistics models as decision support tools:

- Wants to know what vessels to use
- Wants to use vessels with high accessibility
- Needs to know the value of the limiting Hs



Is a single limiting Hs good enough?

Other weather parameters:

- Wave period
- Relative wave heading
- Current
- Wind speed
- Wind direction
- Visibility
- Swell
- ...



Methodology of the work

- 1. Numerical analysis to calculate multi-parameter wave criteria (including also wave heading and peak wave period)
- 2. Estimate possible corresponding measures of a single limiting Hs
- 3. Compare multi-parameter and single-parameter wave criteria for a simulation model
 - NOWIcob: Simulates maintenance activities and related logistics to estimate O&M costs and analyse O&M strategies
- 4. Compare multi-parameter and single-parameter wave criteria for a optimisation model
 - Finds the optimal vessel fleet size and mix, minimizing O&M costs



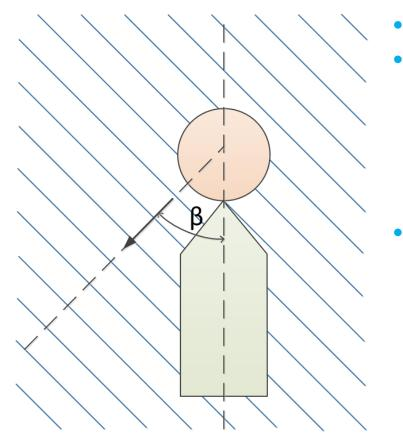
Objective of the work

What question are we asking?

- *Not* how a given vessel performs in absolute terms
- *Not* how the performance of a given vessel compares with the numbers stated for its limiting significant wave height
- *But* what are the effects of using multi-parameter vs single-parameter wave criteria in strategic maintenance and logistics models
 - How can modelling approaches be compared?
 - Does it matter which approach one uses?
 - Is there any added value of more complex modelling?



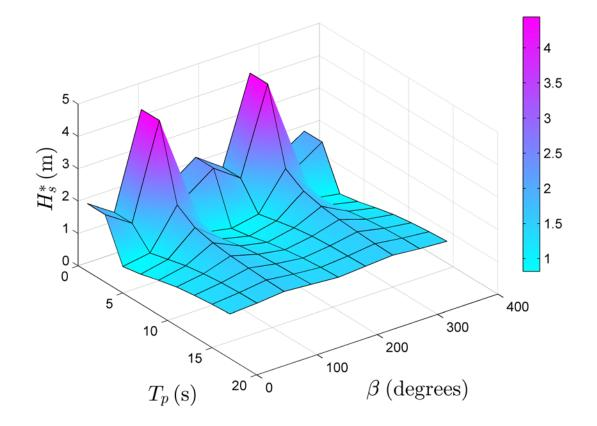
Numerical analysis to calculate wave criteria



- Crew transfer vessel with bow fender
- Wave conditions:
 - Significant wave height
 - Peak wave period
 - Relative wave heading
- Also modelled: Motion-compensated gangway



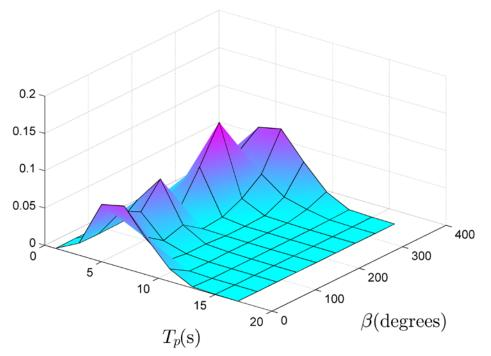
Multi-parameter wave criteria



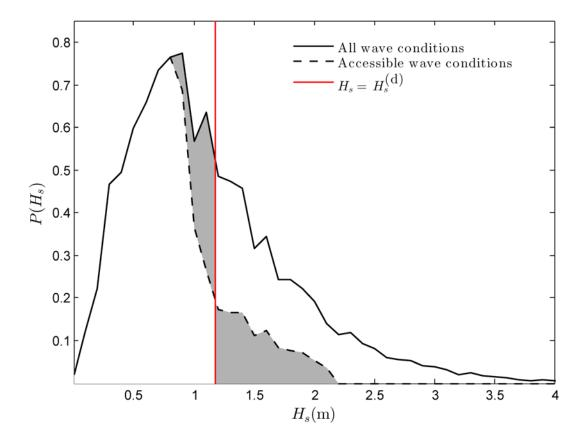


Possible measures of a single limiting significant wave height:

- a) Weighted average
- b) Most probable wave conditions
- c) Most typical wave conditions
- d) Equal average accessibility
- e) Most restrictive/limiting value









Possible measures of a single limiting significant wave height:

- a) Weighted average
- b) Most probable wave conditions
- c) Most typical wave conditions
- d) Equal average accessibility
- e) Most restrictive/limiting value



Possible measures of a single limiting significant wave height:

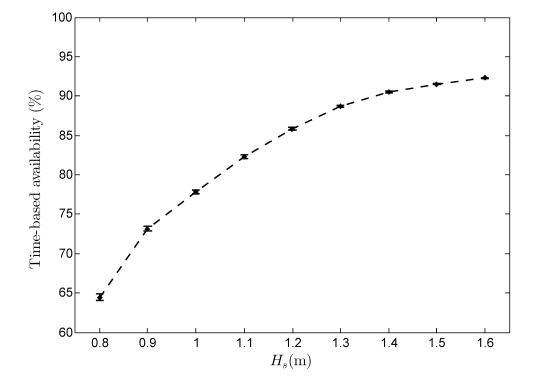
a) Weighted average 1.513 m
b) Most probable wave conditions 1.11 m
c) Most typical wave conditions 1.030 m
d) Equal average accessibility 1.160 m
e) Most restrictive/limiting value 0.82 m



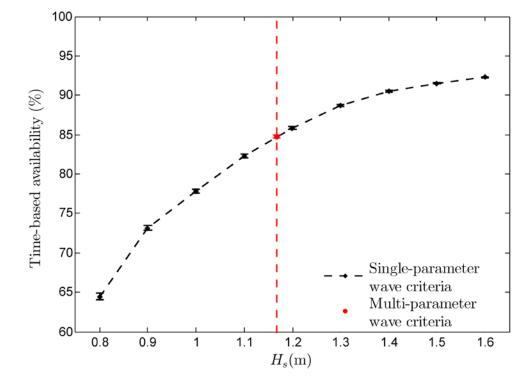
Reference case for simulation and optimisation models

- Weather time series with wind speed, peak wave period, wave heading and relative wave height
- Wind farm with 80 turbines 50 km from onshore maintenance base
- Corresponding single-parameter wave criteria
- Vessel fleet fixed to 3 crew transfer vessels for simulation model
- Optimisation model finds the optimal vessel fleet

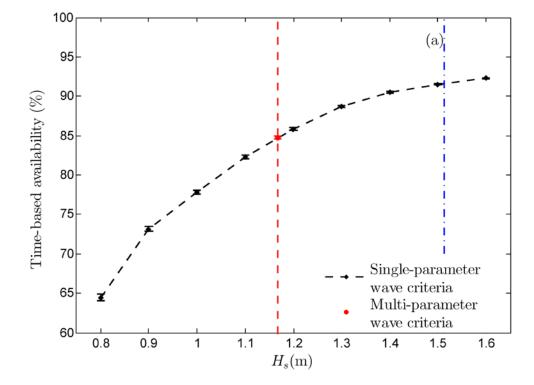




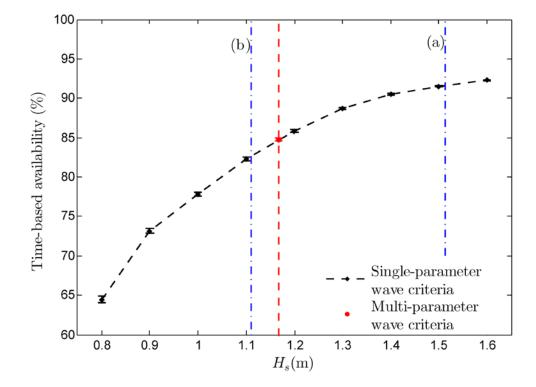




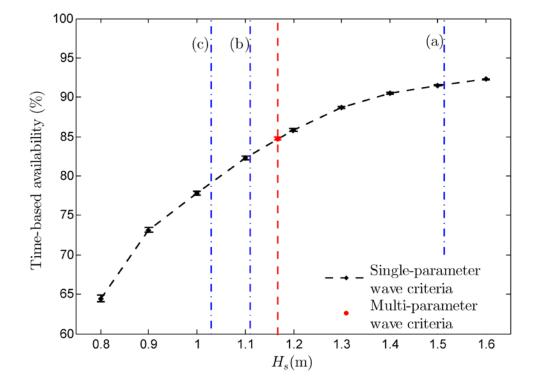




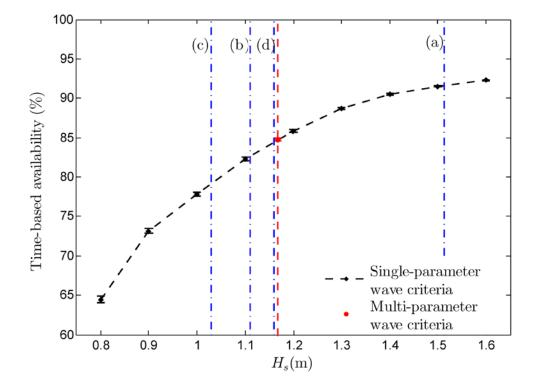




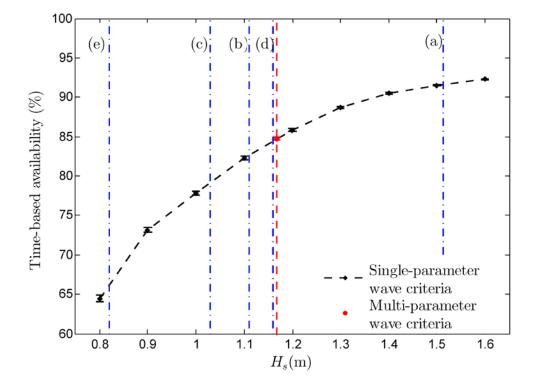














Possible measures of a single limiting significant wave height:

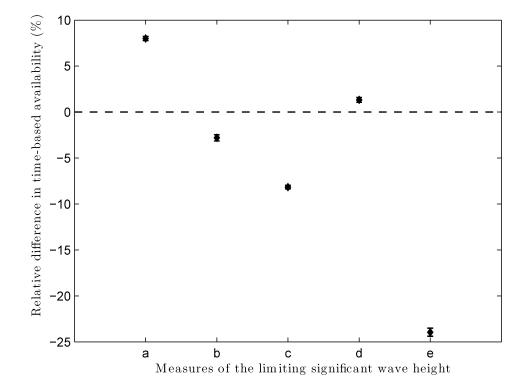
a) Weighted average 1.513 m
b) Most probable wave conditions 1.11 m
c) Most typical wave conditions 1.030 m
d) Equal average accessibility 1.160 m
e) Most restrictive/limiting value 0.82 m



Possible measures of a single limiting significant wave height:

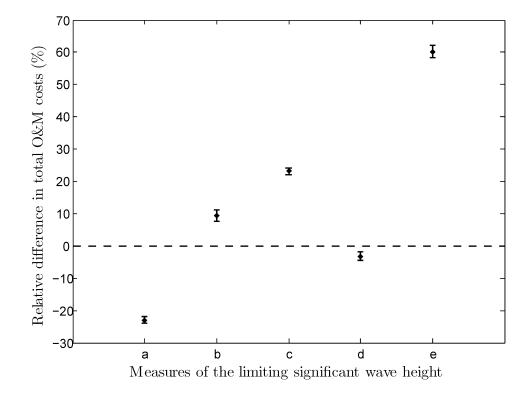
a) Weighted average 1.5 m
b) Most probable wave conditions 1.1 m
c) Most typical wave conditions 1.0 m
d) Equal average accessibility 1.2 m
e) Most restrictive/limiting value 0.8 m





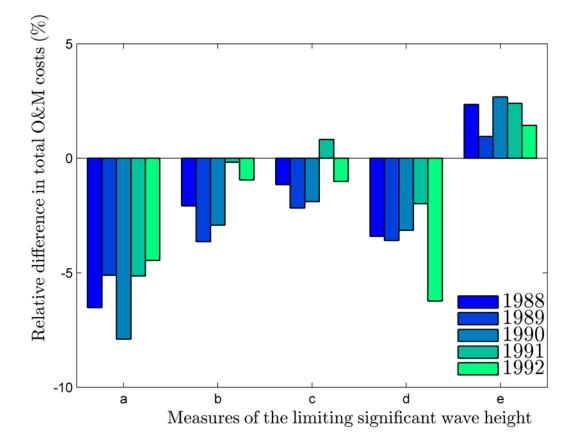


Comparison for the simulation model – O&M costs





Comparison for the optimisation model





Conclusions

- Demonstrated how one may use multi-parameter weather criteria in comparing vessel concepts with strategic maintenance and logistics models
- The difference between multi-parameter and single-parameter wave criteria may be relatively small
- This requires that the single limiting Hs is chosen carefully
- Information from multi-parameter wave criteria and wave conditions useful
- If a single limiting Hs can be used to represent the wave criteria, how is it found?
- Would a single limiting Hs apply for all locations?





Technology for a better society

